

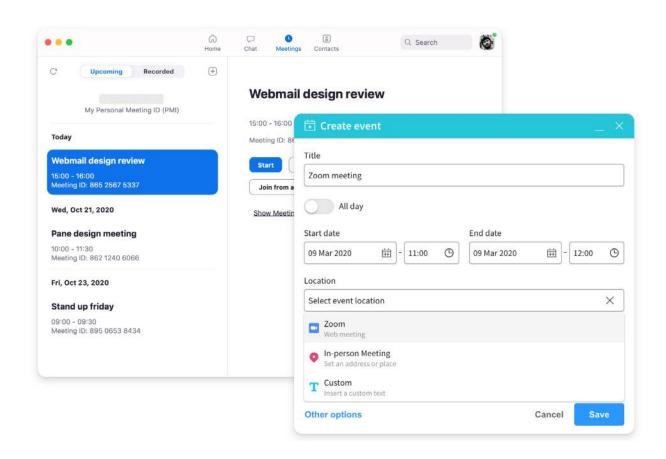
ZOOM INTEGRATION

organize video calls right from your calendar

ORGANIZE VIDEO MEETINGS DIRECTLY FROM YOUR CALENDAR

You just select Zoom as event location, the link will automatically be added to the invitation that the participants will receive.

Zoom will allow all participants to connect from computers or smartphones without registration.



SCHEDULE VIDEO MEETINGS

Organize a video meeting, even with people outside the company, is simple and immediate thanks to the integration of the Webmail with Zoom.

You just select Zoom as event location, the link will automatically be added to the invitation that the participants will receive.

EVERYONE CAN PARTICIPATE

To take part in your video meetings, the attendes will simply have to click on the link inside the event and they will access directly from the browser, also without have a Zoom account.

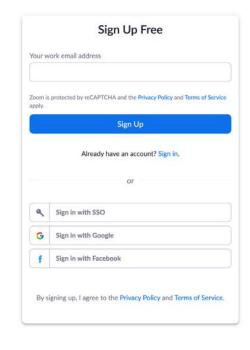
In this way you will be able to organize video meetings also with your external coworker or customers of your company.

INTEGRATION IN A FEW CLICKS

CREATE A ZOOM ACCOUNT

Go to https://zoom.us/signup and create a Zoom account with the plan of your choice.





Zoom Save time when scheduling meetings adding an unique Zoom conference details to an event. Enable



activate the integration with Zoom.

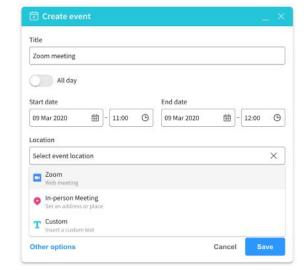
Settings> Integrations> Zoom> Enable

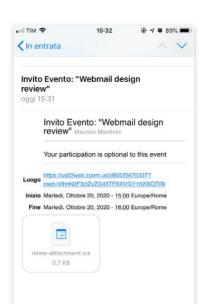
You will be redirected to the Zoom login page, log in with the previously created account or with the account you prefer.

ADD ZOOM TO YOUR EVENTS

By selecting Zoom from the available locations for an event will automatically add the link to your event and share it with other invited attendees.









THE PARTICIPANTS RECEIVE THE INVITATION

Participants receive via email the invitation to the event created with the link inside to take part in the video meeting.